

MOBILE COUNTY

SCHOOL SYSTEM SNAPSHOT: 2020 EDITION* P.O. Box 180069 | Mobile, AL 36618 | (251) 221-4387

Superintendent Board Members Chresal Threadgill

Dr. Reginald Crenshaw, Dr. William C. Foster, Robert Battles, L. Douglas Harwell, Don Stringfellow

By the Numbers

:

	Schools ¹	85
A	Students/ADM ²	54,625
×	Free & Reduced Lunch	
	Community Eligibility Program	31%
	Number of Route Buses ³	642
	State-Funded Buses ⁴	72%
	Students Bused	24,664
Å	Full-Time Employees	,
	Teachers	3,453
	Principals/ Assistant Principals	185
	Counselors	122
	Librarians	88
	Other Certified Employees	191
	Support Personnel	3,219
Schools	with enrollment, including Alternative and Career Technical Ed	lucation

 1 Schools with enrollment, including Alternative and Career Technical Education 2 Average Daily Membership

- ³ Data collected in FY16 and used for FY18 funding
- ⁴ Percent of school system bus fleet renewal eligible for state funding
- ⁵ Calculation excludes Transportation Fleet Renewal and Public School Fund Capital Outlay
- ⁶ 2017-2018 NEA Rankings of the States

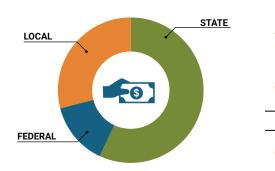
S \$37,031,9 Cost of One Mo Operation ⁵	122221	0.51 Number of Months Reserve Balance		
Compare Your School System Total Per-Pupil Expenditures (PPE)				
MOBILE COUNTY		\$9,453		
ALABAMA AVERAGE		\$9,901		
ALABAMA LOWEST SYSTEM	\$5,9	13		
ALABAMA HIGHEST SYSTEM		\$13,445		
UNITED STATES AVERAGE ⁶		\$12,602		
	I			
Mobile County Per Pupil Expenditures				
Federal PPE Rank	74			
State PPE Rank	65	(\$)		
Local PPE Rank				
		-		

Per Pupil Expenditures among 137 systems

OVERALL SYSTEM RANK 83

School System Revenue

How was your school system funded?¹

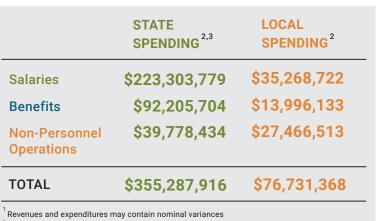





School System Spending

How did your school system spend state & local dollars?

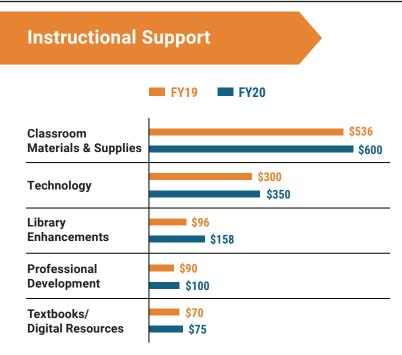
STATE

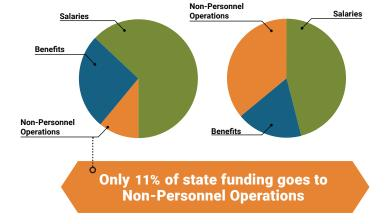




² Does not include debt service or capital outlay

³ Includes 10-mill match





LOCAL

\$2,923,856



⁴These one-time supplemental funds may be used for repairs and deferred maintenance, classroom instructional supplies, insurance for facilities, transportation, technology and school safety measures.

System Debt

FY18

TOTAL DEBT⁵ \$308,535,746

DEBT PER STUDENT \$5.648

⁵ The debt totals in system audit reports may differ due to audit adjustments

43 South Jackson Street Montgomery, Alabama 36104

1-800-562-0601 | AlabamaSchoolBoards.org

У @AlaSchoolBoards 🛛 f Facebook.com/AlabamaSchoolBoards



Sally Smith, J.D. **Executive Director**

Lissa Tucker, J.D. Director of Government Relations